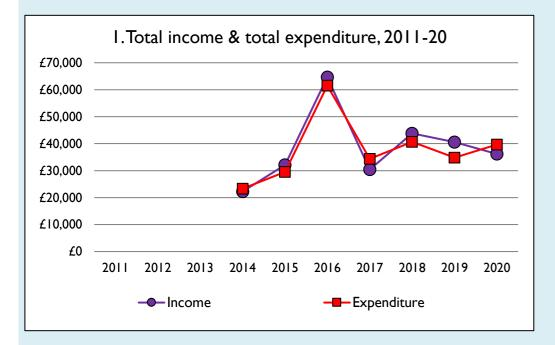
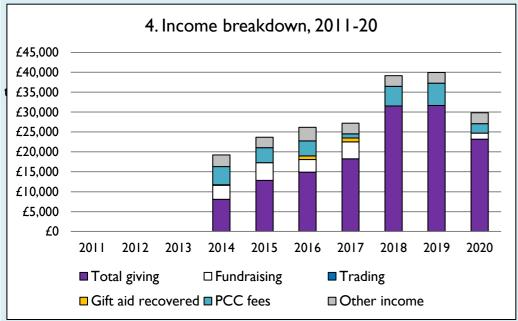
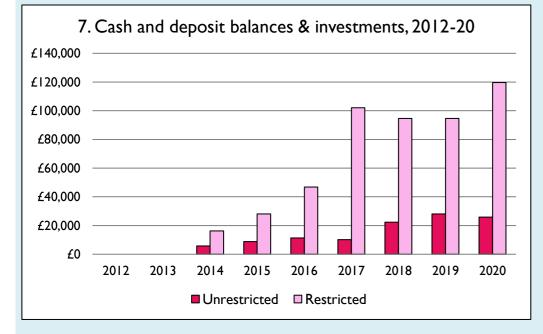
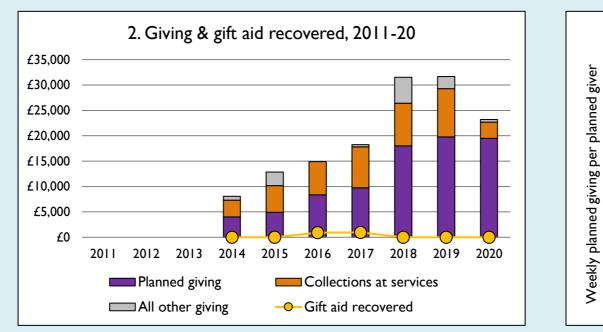
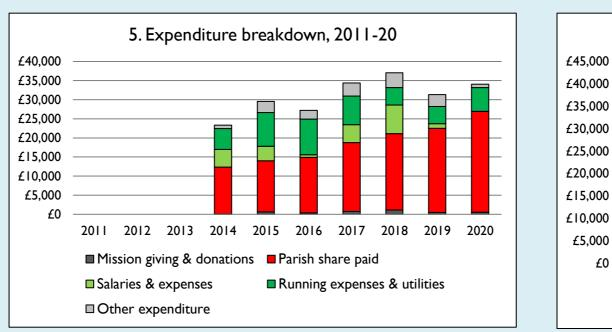
## Finance dashboard for the parish of Weldon w Deene: St Mary the Virgin in the Deanery of CORBY











Weekly average planned giving per planned giver (2020)	
Parish:	£37.46
Diocese:	£12.91

## Notes & definitions

This dashboard contains figures as submitted by churches currently in the parish; gaps may be the result of missing returns. Graph 2 shows a detailed breakdown of the **Total giving** figure in graph 4.

Graph 3: **Planned giving** = Tax efficient planned giving + Other planned giving; **Planned givers** = Tax efficient planned givers + Other planned givers. Graph 4 shows income other than grants and legacies.

Graph 4: **Total giving** = Tax efficient planned giving + Other planned giving + Collections at services + All other giving, including Special Appeals. Graph 4: **Other income** = Dividends, interest, income from property + Any other income.

Graph 5 shows expenditure other than capital expenditure.

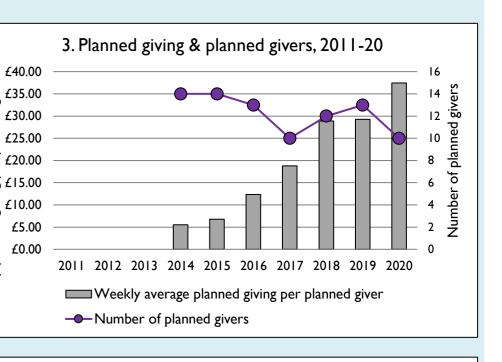
Graph 5: Other expenditure = Fund-raising activities + Mission and evangelism costs + Cost of trading + Other expenses. Graph 5: Running expenses & utilities also includes governance costs.

Graphs I-6: Unrestricted and Restricted amounts have been combined.

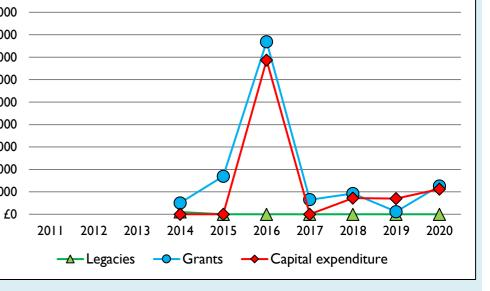
For further definitions please see the guidance notes attached to the Return of Parish Finance:

Variations from year to year may be the result of changes in the number of churches that submitted returns, or changes in parish/benefice structure. **Number of churches included in returns: 2011 0; 2012 0; 2013 0; 2014 2; 2015 2; 2016 2; 2017 2; 2018 2; 2019 2; 2020 2.** Produced by the Research and Statistics Unit, Church House, Great Smith Street, London SW1P 3AZ. Date of production: 14/2/22. Every effort has been made to ensure that data are reliable. We would be grateful to be notified of any significant errors or omissions by email to statistics.unit@churchofengland.org

Number of churches in parish (2021): 2 Parish code: 280241



6. Legacies, grants, & capital expenditure, 2011-20



https://parishreturns.churchofengland.org/

THE CHURCH

OF FNGLAND

**Research and Statistics** 

Follow us on Twitter: @cofestats