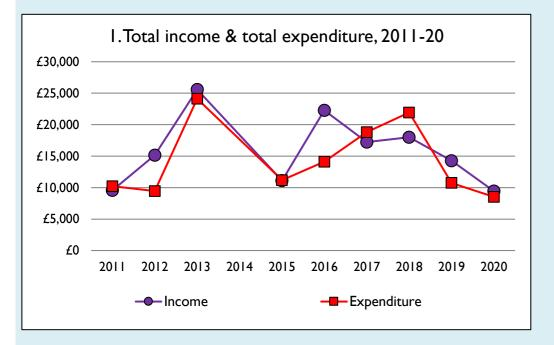
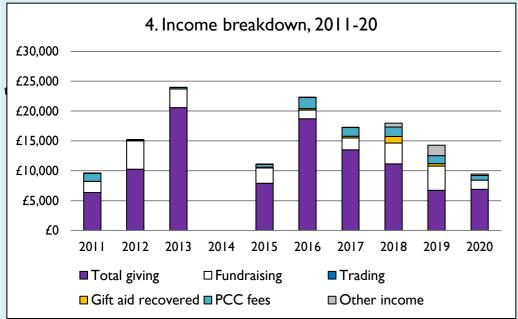
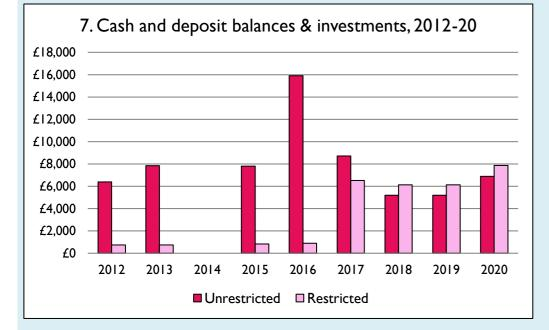
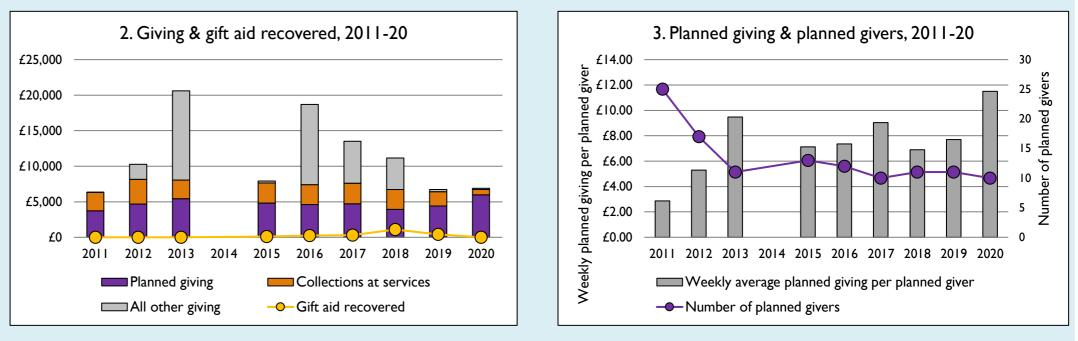
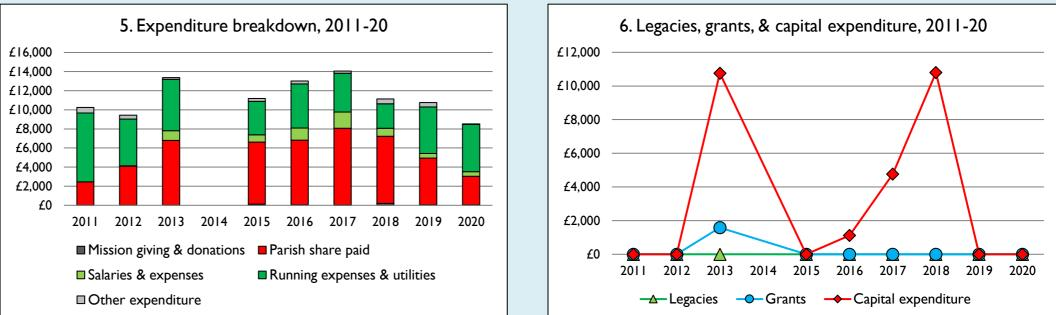
Finance dashboard for the parish of Ashby St Ledgers: The BVM & St Leodegarius in the Deanery of DAVENTRY











Weekly	average	planned g	giving per	planned	giver	(2020)
Parish:	£11.51					

Diocese: £12.91

Notes & definitions

This dashboard contains figures as submitted by churches currently in the parish; gaps may be the result of missing returns. Graph 2 shows a detailed breakdown of the **Total giving** figure in graph 4.

Graph 3: Planned giving = Tax efficient planned giving + Other planned giving; Planned givers = Tax efficient planned givers + Other planned givers. Graph 4 shows income other than grants and legacies.

Graph 4: Total giving = Tax efficient planned giving + Other planned giving + Collections at services + All other giving, including Special Appeals. Graph 4: Other income = Dividends, interest, income from property + Any other income.

Graph 5 shows expenditure other than capital expenditure.

Graph 5: Other expenditure = Fund-raising activities + Mission and evangelism costs + Cost of trading + Other expenses. Graph 5: Running expenses & utilities also includes governance costs.

Graphs I-6: Unrestricted and Restricted amounts have been combined.

For further definitions please see the guidance notes attached to the Return of Parish Finance:

Variations from year to year may be the result of changes in the number of churches that submitted returns, or changes in parish/benefice structure. Number of churches included in returns: 2011 1; 2012 1; 2013 1; 2014 0; 2015 1; 2016 1; 2017 1; 2018 1; 2019 1; 2020 1. Produced by the Research and Statistics Unit, Church House, Great Smith Street, London SWIP 3AZ. Date of production: 14/2/22. Every effort has been made to ensure that data are reliable. We would be grateful to be notified of any significant errors or omissions by email to statistics.unit@churchofengland.org

Number of churches in parish (2021): I Parish code: 280076

https://parishreturns.churchofengland.org/

Follow us on Twitter: @cofestats

THE CHURCH OF FNGLAND **Research and Statistics**