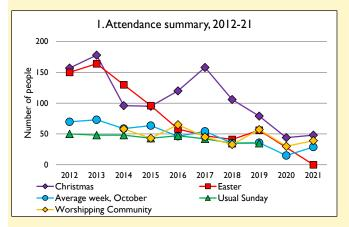
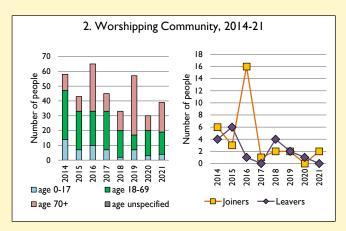
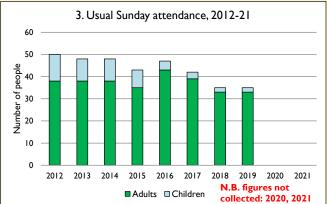
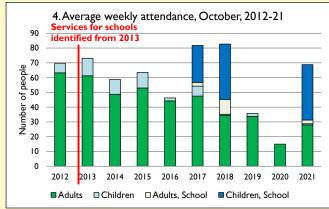
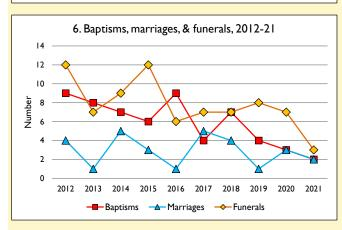
Dashboard for the parish of Cottesmore & Burley w Thistleton in the Deanery of RUTLAND

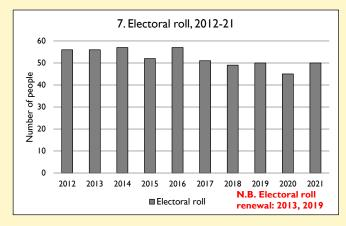












Variations in attendance from year to year may be the result of changes in the number of churches that submitted returns, or changes in parish/benefice structure. Number of churches included in returns: 2012 2; 2013 2; 2014 2; 2015 2; 2016 2; 2017 2; 2018 2; 2019 2; 2020 2; 2021 2. Produced by the Research and Statistics Unit, Church House, Great Smith Street, London SWIP 3AZ. Date of production: 25/5/22.

Every effort has been made to ensure that data are reliable. We would be pleased to be notified of any significant errors or omissions by email to statistics.unit@churchofengland.org

Parish census and deprivation summary

Parish population (2018): 2220

		Parish	Diocese	National	
	% aged 0-17	22%	23%	21%	
	% aged 18-44	40%	36%	37%	
	% aged 45-64	22%	26%	25%	
	% aged 65 & over	16%	15%	16%	
-	% Christian	67%	60%	59%	
	% non-Christian religion	1%	6%	9%	

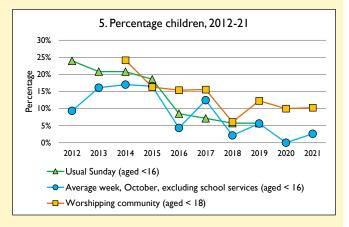
Parish deprivation rank (IMD, 2019): 11050 (1=most deprived parish in the Church of England, 12,307=least deprived)

For more detailed census & deprivation info: see http://arcg.is/1RaS4CS

https://www.churchofengland.org/researchandstats

and http://www2.cuf.org.uk/poverty-england/poverty-map

Number of churches in parish (2022): 2 Parish code: 280354



This dashboard contains figures as submitted by churches currently in the parish Attendance statistics: taken from annual Statistics for Mission returns.

Average weekly attendance: attendance at Sunday and midweek church services & fresh expressions in October; Figs 1 & 5 do not include attendance at services for schools. Easter: Easter Eve & Easter Day, Christmas: Christmas Eve & Christmas Day.

Easter: Easter Eve & Easter Day; Christmas: Christmas Eve & Christmas Day Baptisms: all baptisms & thanksgivings.

Marriages: marriages and services of prayer & dedication after civil marriages. Funerals: those held in church & at crematoria/cemeteries.

Because of pandemic-related church closures, Easter figures were not collected in 2020.

Census data: taken from the 2011 national Census and the 2018 population update.

Deprivation statistics: IMD taken from the English Indices of Deprivation, published

by the Ministry of Housing, Communities & Local Government, Sept 2019.

The above statistics have been mapped onto parish boundaries so are approximations.

For more information, see:

https://www.churchofengland.org/researchandstats



